

# Modular Cooking Range Line 900XP 6-Burner Gas Range 10 kW on Large Gas Oven

ITEM #		
MODEL #		
NAME #		
SIS #		
AIA#		



391016 (E9GCGL6CLM)

6-Burner (10 kW each) gas Range on large gas Oven (12 kW)

## **Short Form Specification**

#### Item No.

To be installed on stainless steel feet with height adjustment up to 50 mm. High efficiency flower flame burners with continuous power regulation and optimized combustion. Flame failure device as standard on burners to protect against accidental extinguishing. Oven chamber with 3 levels of runners to accomodate shelves (wxd 972x687mm). Ribbed, cast-iron oven base plate. Exterior panels of unit in stainless steel with Scotch Brite finish. Pan supports in heavy duty cast iron. Extra strength work top in heavy duty 2 mm Stainless steel. Right-angled side edges to allow flushfitting junction between units.

#### Main Features

- Unit to be mounted on stainless steel feet with height adjustment up to 50 mm. Unit can be easily mounted on cantilever systems.
- The six 10 kW high efficiency burners are available in 100 mm diameter with continuous power regulation from 2.2 kW to 10 kW.
- Gas appliance supplied for use with natural or LPG gas, conversion jets supplied as standard.
- Large sized pan support in cast iron (stainless steel as option) with long center fins to allow the use of the largest down to the smallest pans.
- Burners with optimized combustion.
- Flame failure device on each burner protects against gas leakage when accidental extinguishing of the flame occurs.
- Protected pilot light.
- Base compartment consists of a large gas heated standard oven with stainless steel burners and self stabilizing flame positioned beneath the base plate. Oven chamber to have 3 levels of runners to accomodate 2/1 GN shelves (2 steam pans) and ribbed cast iron base plate.
- Oven thermostat adjustable from 120 °C to 280 °C.
- 40 mm thick oven door for heat insulation.
- The special design of the control knob system guarantees against water infiltration.
- IPX5 water protection.
- Control knobs provide smooth, continuous rotation from min to max power level.

### Construction

- Unit is 930 mm deep to give a larger working surface area.
- All exterior panels in Stainless Steel with Scotch Brite finishing.
- AISI 304 stainless steel worktop, 2mm thick.
- Model has right-angled side edges to allow flush fitting joints between units, eliminating gaps and possible dirt traps.

### **Included Accessories**

• 1 of Chrome grid for large PNC 206204 oven

#### Optional Accessories

 Kit for advanced filtration system for 23-litre fryer, allowing to remove the smallest food residuals and extend oil life - 900XP PNC 200084 🗖

Junction sealing kit PNC 206086 □

#### APPROVAL:





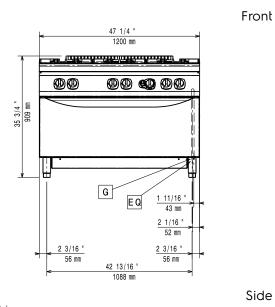
# Modular Cooking Range Line 900XP 6-Burner Gas Range 10 kW on Large Gas Oven

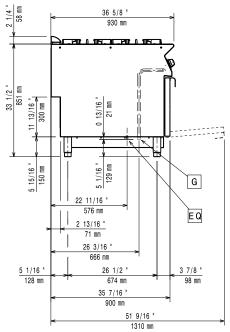
• Draught diverter, 150 mm diameter	PNC 206132	• 2 side covering panels for free	PNC 216134	
<ul> <li>Matching ring for flue condenser, 150 mm diameter</li> </ul>	PNC 206133	<ul><li>standing appliances</li><li>Pressure regulator for gas units</li></ul>	PNC 927225	
<ul> <li>Kit 4 wheels - 2 swivelling with brake - it is mandatory to install Base support and wheels</li> </ul>	PNC 206135			
Flanged feet kit	PNC 206136			
<ul> <li>Frontal kicking strip for concrete installation, 1200mm</li> </ul>	PNC 206151			
<ul> <li>Frontal kicking strip for concrete installation, 1600mm</li> </ul>	PNC 206152			
<ul> <li>Single burner smooth plate for direct cooking - fits frontal burners only</li> </ul>	PNC 206171			
<ul> <li>Single burner ribbed plate for direct cooking - fits frontal burners only</li> </ul>	PNC 206172			
<ul> <li>Frontal kicking strip, 1200mm (not for refr-freezer base)</li> </ul>	PNC 206178			
<ul> <li>Frontal kicking strip, 1600mm (not for refr-freezer base)</li> </ul>	PNC 206179			
<ul> <li>Pair of side kicking strips (not for refr-freezer base)</li> </ul>	PNC 206180			
<ul> <li>2 panels for service duct for single installation</li> </ul>	PNC 206181			
<ul> <li>2 panels for service duct for back to back installation</li> </ul>	PNC 206202			
<ul> <li>Chrome grid for large oven</li> </ul>	PNC 206204			
<ul> <li>Kit 4 feet for concrete installation (not for 900 line free standing grill)</li> </ul>	PNC 206210			
<ul> <li>Flue condenser for 1 module, 150 mm diameter</li> </ul>	PNC 206246			
<ul> <li>Water column with swivel arm (water column extension not included)</li> </ul>	PNC 206289			
• Water column extension for 900 line	PNC 206290			
<ul> <li>Stainless steel double grid for 2 burners</li> </ul>	PNC 206298			
<ul> <li>Chimney upstand, 1200mm</li> </ul>	PNC 206306			
Back handrail 1200 mm	PNC 206309			
(700/900)	PNC 206363			
Base support for feet or wheels - 1200mm (700/900)	PNC 206368			
• Base support for feet or wheels - 1600mm (700/900)	PNC 206369			
Base support for feet or wheels - 2000mm (700/900)				
• Rear paneling - 1200mm (700/900)	PNC 206376			
<ul> <li>Kit town gas nozzles (G150) for 900 gas ranges on gas oven</li> </ul>	PNC 206385			
<ul> <li>Chimney grid net, 400mm (700XP/900)</li> </ul>	PNC 206400			
<ul> <li>Kit G.25.3 (NI) gas nozzles for 900 freestanding gas cookers on oven</li> </ul>	PNC 206458			
<ul> <li>Side handrail-right/left hand (900XP)</li> </ul>	PNC 216044			
• Frontal handrail, 1200mm	PNC 216049			
<ul> <li>Frontal handrail, 1600mm</li> </ul>	PNC 216050			



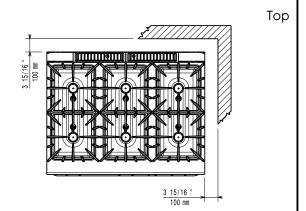


# Modular Cooking Range Line 900XP 6-Burner Gas Range 10 kW on Large Gas Oven





Gas connection



#### Gas

Gas Power:

**391016 (E9GCGL6CLM)** 72 kW

Standard gas delivery: Natural Gas G20 (20mbar)

Gas Type Option: LPG; Natural Gas

Gas Inlet: 1/2"

## **Key Information:**

| ISO 9001; ISO 14001 - ISO | Front Burners Power: | 9001; ISO 14001 kW

Back Burners Power: 10 - 10 kW
Middle Burners Power: 10 - 0/10 - 0 kW

Back Burners Dimension -

m Ø 100 Ø 100

Front Burners Dimension - mm Ø 100 Ø 100

Middle Burners Dimension -

mm Ø 100 Ø 100

Oven working Temperature: 120 °C MIN; 280 °C MAX

1000 mm

Oven Cavity Dimensions (width):

Oven Cavity Dimensions

(height): 380 mm

Oven Cavity Dimensions

(depth): 700 mm External dimensions, Width: 1200 mm

External dimensions, Depth: 930 mm
External dimensions, Height: 850 mm
Net weight: 200 kg
Shipping weight: 221 kg

Shipping height:1080 mmShipping width:1020 mmShipping depth:1260 mmShipping volume:1.39 m³Certification group:N9CG

If appliance is set up or next to or against temperature sensitive furniture or similar, a safety gap of approximately 150 mm should be maintained or some form of heat

insulation fitted

